# TRACKED EXCAVATORS 370X





MAX OPERATING WEIGHT 39735kg

MAX ENGINE POWER


240kW (322hp)

MAX BUCKET CAPACITY

2.34m<sup>3</sup>

### **EXCEPTIONAL PERFORMANCE**


We've enhanced the engine, refined the hydraulics and added a host of advanced features to maximise productivity and help you get the job done efficiently.





### **PROVEN RELIABILITY**

A 240kW Cummins L9 engine, new Japanese hydraulic system and improved lift performance and stability provide optimal operation.



### EXTREME STRENGTH

The 370X needs to be strong enough to meet the demands of any application. That's why its undergone an extensive 4-year testing programme for ultimate strength and reliability.








#### STRENGTH BY DESIGN

An all-new dig end with reinforced structures and updated slew ring, significantly enhance performance.

# **EXEMPLARY SAFETY**

Your safety matters. That's why we offer a twin camera, ROPS cabin protection and LED work lights as standard.






#### **SAFER ACCESS**


Ergonomic grab handles and side-guard rails provide safer access to the upper structure.



### EXCEEDINGLY COMFORTABLE & EASY

We've put the operator first and made the 370X even more comfortable with many new cab features, with high quality injection moulded interior and fully-adjustable seat.









### **INTRODUCING JCBUX**

A sleek and intuitive 10" touch screen display with customisable operator profiles and bespoke hotkeys.

# EXTREMELY COST-EFFECTIVE


Engine and hydraulic enhancements enable the 370X to move material faster and more efficiently. And longer service schedules mean a lower total cost of ownership too.





#### **EXTRA EFFICIENT**

Boom float allows smooth grading on harsh surfaces and improved breaker efficiency.




# TRACKED EXCAVATORS 370X



### SPECIFICATION

MODEL	370X
Max. engine power	240KW (322hp)
Tractive effort	285kN
Max digging reach	12.1m (3.23m dipper)
Max digging depth	8.4m (3.23m dipper)
Max operating weight	39735kg
Maximum bucket tearout	249.4kN



### STANDARD FEATURES

- Climate control
- Heated air suspension seat
- Seat mounted joystick controls
- Widecore radiator
- Reversing fan

- 240kW Cummins engine
- Automatic engine shutdown
- 2000hr hydraulic & air filter life
- 10" Touch screen display
- Bluetooth Radio



### 370X TRACKED EXCAVATOR





